# MEDICO-LEGAL LABORATORY : PRETORIA


DR C573 12

## AFFIDAVIT IN TERMS OF SECTION 212(4) ACT 51 OF 1977.

FCForPath(SA)], attached to the Section: Forensic Pathology Services (Pretoria), Private Bag X323, ARCADIA, 0007, declare under oath as follows:
I am in the employ of the Gauteng Provincial Government as a forensic pathologist (specialist medical practitioner) in Pretoria.
on 12 8 2012 the body of an adult black male
was presented to me. The body was marked with an identification tag bearing the number :
DR C573/12. The body was identified as that of
Ntandazo Nakamba
according to 5APS 377 . On 92/8/2012   performed
an autopsy on said body and noted my findings on the attached form (GW 7/15), which facts t ascertained through an examination which required skill in biology, anatomy and pathology.
The content of this affidavit to the best of my knowledge and belief is true and correct. I am aware that if this affidavit should be presented as evidence and contains something that I know to be false, or that I believe is untrue, I may be prosecuted.
I am fully cognisant with the contents of this affidavit.
I have no objection to taking the prescribed oath. I consider the prescribed oath as binding on my conscience.  Dr. Ryan Blumentha:  Mecha (Prel) Mided (Med Forence) Proceedings of the prescribed (SA)  MP0508136
I consider the prescribed oath as binding on my conscience Dr. Ryan Blumentha
Dr. Ryan Blumentha  Rechister in Med Med Fuency Pr  Rechister
Dr. Ryan Blumentha Med Figure 1 Dr. Ryan Blumentha Med Figure
Dr. Ryan Blumenthas    Consider the prescribed oath as binding on my conscience   Dr. Ryan Blumenthas   Med Farency Principle   Med Farency Principle
DATE: 2012 -08- 29  NAME: DR R BLUMENTHAL SENIOR SPECIALIST  I certify that the deponent acknowledged that he is fully cognisant with this affidavit and he knows and understands the contents of this affidavit, signed and sworn before me at Pretoria on the undermentioned date.  DATE: DR R BLUMENTHAL SENIOR SPECIALIST  COMMISSIONER OF OATHS



SAUTENBURGE TO



GW 7/15

## REPUBLIC OF SOUTH AFRICA GAUTENG DEPARTMENT OF HEALTH

000216

## REPORT ON A MEDICO LEGAL POST MORTEM EXAMINATION

Death Register No. 0574/2012

To the magistrate of: RUSTENBURG

- I, RYAN BLUMENTHAL do hereby certify:
- (i) that at THE MEDICO-LEGAL LABORATORY GARANKUWS (MLL), on the 22<sup>nd</sup> day of August 2012 commencing at 10h30am I examined the body of an adult black male; and
- (ii) that this body was identified to me -
  - (a) by TP Sekhute of the MLL, Garankuwa, as being that of DR0574/2012; and
  - (b) by SAPS 377 on 23/08/2012 as being that of FEZILE DAVID SAPHENDU whose reputed/estimated age was 23 years, and
- (iii) that death took place as informed on 16/08/2012 (the probable time of death was not determined due to refrigeration).
- (iv) that the chief post mortem findings made by me on this body were the following: An adult black male with perforating gunshot wound through-and-through the thorax. The gunshot entrance wound was located on the right lateral thorax and the gunshot exit wound was located on the left lateral thorax. The gunshot wound path travelled from right-to-left at a relatively horizontal angle of trajectory through the lower- and middle lobes of the right lung, the descending arch of the aorta and the upper lobe of the left lung. No projectiles were identified on the body or within the clothing.
- (v) that, as a result of my observations a schedule of which follows, I concluded that the cause of death was the following:

## **GUNSHOT CHEST**

Dated at PRETORIA this 29 day of August 2012

Signature.

Qualifications

MBChB(Pret) MMed(MedForens)(Pret) DipForMed(SA) FC For Path(SA)

Designation: SENIOR SPECIALIST / FORENSIC PATHOLOGIST

FORENSIC PATHOLOGY SERVICE: PRETORIA
OFFICIAL POSTAL ADDRESS: PRIVATE BAG X323, ARCADIA 0007 Tel: (012) 323 5298



## SCHEDULE OF OBSERVATIONS:

GENERAL: An adult black male.

000217

1. Height:

1,69m.

Mass:

55,6kg.

Physique:

Normal.

Nutrition:

Good.

## 2. Special identifying features:

- The decedent has short shaven scalp hair.
- · Stubble is present on the beard region.
- No further special identifying features can be identified.

## 3. Secondary post-mortem changes:

- The body is in a relatively advanced stage of autolysis and secondary flaccidity is present.
- 4. External appearance of body and condition of limbs:

(Please see attached Annexure A):

#### 4.1 General:

- External examination shows an adult black male.
- At the outset of the examination the decedent was covered in small flecks of grass.
- A 22,0cm stick accompanies the body to the mortuary.

## 4.2 Clothing:

- · White leather shoes with yellow laces.
- Black jeans.
- Grey socks.
- Light blue shorts (Jockey).
- · All-Star khaki long-sleeve hooded shirt.
- · A multi-coloured horizontally-striped shirt.
- Jockey underpants.
- And a multi-coloured blanket is knotted around the upper thorax.

## 4.3 Gunshot entrance wound:

- · This wound is located 3,0cm below the right axilla.
- This wound is located 15,0cm lateral-and-to-the-right of the anterior midline.
- Examination shows a 0,7cm in diameter central concentric punched-out wound defect.
- Examination of the surrounding skin and outer clothing layer shows no stippling, tattooing or powder burns.
- This wound penetrates the fourth rib space on the lateral aspect of the right side of the thorax.

## 4.4 Gunshot exit wound:

- This wound is located 7 0cm below the left axilla.
- This wound is located 17,0cm lateral-and-to-the-left of the anterior midline.
- Examination shows a 1,0cm in diameter irregular lacerated wound defect.

Page 2 of 6





- Examination of the surrounding skin and outer clothing layer shows no powder burns, 0.0218stippling or tattooing.
- This wound penetrates the fifth intercostal space on the lateral aspect of the left side of the thorax.
- · Features are in keeping with that of a gunshot exit wound to the region.

#### 4.5 Other findings:

- Fresh, traditional-healer marks are located on the lateral aspects of both temple regions, the xiphisternum region; the anterior superior illac spine regions, over both anterior thighs, over both knees, and overlying both ankles.
- A 1,0cm x 0,5cm fresh abrasion overlies the left kneecap.

## **HEAD AND NECK**

#### 5. Scalp and skull:

- Reflection of the scalp shows no abnormalities.
- Examination of the skull shows no fractures.

#### 6. Intracranial contents:

- The brain is autolytic.
- An area of fresh subarachnoid congestion measuring 5,0cm x 4,0cm is located overlying the right temporal lobe.
- An area of fresh subarachnoid congestion measuring 5.0cm x 4,0cm overlies the left temporal lobe

## Brain mass: 1490g

## 7. Orbital, nasal and aural cavities:

No abnormalities can be detected.

## 8. Mouth, tongue and pharynx:

No abnormalities can be detected.

## 9. Neck structures:

No abnormalities can be detected

## CHEST

## 10. Thoracic cage and diaphragm:

- The gunshot wound path travels from right-to-left at a relatively horizontal angle of trajectory through-and-through the thoracic cage.
- The gunshot entrance wound penetrates the fourth rib on the lateral aspect of the right side of the thorax, then perforates through-and-through thoracic vertebra T6, then penetrates the fifth intercostal space on the lateral aspect of the left side of the
- Surgical emphysema is located on the posterior aspect of the sternum.
- The diaphragm is normal.

## 11. Mediastinum and oesophagus:

The oesophageal mucosa is pale.

Page 3 of 6





No injuries to the oesophagus can be identified.

000219

## 12. Trachea and bronchi:

· No abnormalities can be detected.

## 13. Pleurae and lungs:

- The gunshot wound path travels from right-to-left at a relatively horizontal angle of trajectory through-and-through the right lung middle- and lower lobes and throughand-through the left lung upper lobe.
- Both lungs show signs of collapse atelectasis.
- The left thoracic cavity contains 1100ml of blood and the right thoracic cavity contains 600ml of blood.

Lung mass: L: 220g R: 240g.

## 14. Heart and pericardium:

 A 2,0cm in diameter fresh subendocardial haemorrhage can be identified at the left ventricular outflow tract of the heart.

Heart mass: 230g.

## 15. Large blood vessels:

The gunshot wound perforates through-and-through the descending arch of the aorta.
 Examination shows signs suggestive of high-velocity perforating gunshot wound injury through the descending arch of the aorta.

## **ABDOMEN**

## 16. Peritoneal cavity:

· No abnormalities can be detected.

## 17. Stomach and contents:

· No abnormalities can be detected.

## 18. Intestines and mesentery:

· No abnormalities can be detected.

## 19. Liver, gall-bladder and biliary passages:

- An area of fibrosis of the capsule of the anterior right lobe of the liver is present which measures 6.0cm x 4.0cm in size.
- The gall-bladder is normal and contains 30,0ml of fluid bile.

Liver mass: 1200g.

### 20. Pancreas:

No abnormalities can be detected.

Pancreatic mass: 90g

## 21. Spleen:

· No abnormalities can be detected.

Spleen mass: 160g

Page 4 of 6





17.

#### 22. Adrenals:

• No abnormalities can be detected.

0000320

## 23. Kidneys and ureters:

· Both kidneys are pale and autolytic.

Kidney mass: L: 100g R: 100g.

## 24. Urinary bladder and urethra:

The bladder mucosa is relatively pale and autolytic.

At the outset of this examination the bladder contained approximately 20,0ml of urine.

## 25. Pelvic walls:

· No abnormalities can be detected.

## 26. Genital organs:

- The penis appears uncircumcised.
- · No abnormalities can be detected.

## SPINE

## 27. Spinal column:

 The gunshot wound perforates from right-to-left at a relatively horizontal angle of trajectory through-and-through the vertebral body of thoracic vertebra T6.

## 28. Spinal cord:

 Not visualized, although injury should be suspected at the level of the gunshot wound injury at the level of T6.

## SPECIMENS RETAINED:

NATURE OF SPECIMENS	NATURE OF INVESTI- GATION REQUIRED	DISPOSAL OF SPECIMENS
Blood - brachial vessels.	Ethanol.	Handed to Z Moloto for sealing with seal no. PMK070543/4.
Cardiothoracic organs.	Occupational Diseases in Mines and Works Act (Act 78 of 1973).	National Institute for Occupational Health.
Liver, stomach, bile and urine.	Toxicological examination.	Given to Z Moloto for sealing with seal no. TX032862.
Buccal swab.	DNA investigation.	Given to Z Moloto for sealing with seal no. PA5000486915.

Page 5 of 6



F Hyan Blumenthal

OF Prop Miled Med there a free

On to lap to Med to A

Astronomy 38

Death Register No. DR0574/2011

## ADDITIONAL OBSERVATIONS:

000221

- DHA -1663 A07501035.
- Please see attached Annexure A.
- Whole body x-rays were performed and no projectiles were identified on the body or within the clothing.
- An identification badge was identified on the deceased (Saphendu Employ number 20020431).
- Lt-Col André Botha (Ballistics Service number: 04301722), HP Kruger (Forensics Silverton – Service number 04257758) and Const IJ Sekete (LCRC Brits – Service number: 7184886) attended the post mortem examination and took the necessary photographs.


HISTOLOGICAL REPORT: None.

Page 6 of 6

Dr. Ryan Blumenthal MSChBiProb MN-of Med Formula Page 10 For Family Hollight Med (SA) MP05081/36



000222 Full body, male, anterior and posterior views (ventral and dorsal) AUTODON No. DR 574/2012 ANNEXURE A Des 2017/08/22 יים אר יוצי מר ייטי GUNTION FXIT 429 TADILITYAL 111 110 AL 110 AL 110 AL HEAVE MARKE Fresh TARSHINA French ASPLANTA HIST ישריים ליילן לי ייי ILV as mult 1) Dr. Ryan Blumenthal of go Al Cip for Med (JA) MP0508136



# REPUBLIC OF SOUTH AFRICA DEPARTMENT OF HOME AFFAIRS

## NOTIFICATION / REGISTER OF DEATH / STILLBIRTH

Must be completed in black ink (please tick / where applicable): SERIAL No:	
Sudubition, V	
File No., L DATE: A0.7501 135:	==
A PARTICULARS OF DECEASED INDIVIDUAL / STILLBORN CHILD Date of birth	
of deceased Age at last year	5
Surname	1
Maiden Name (If female)  Sex :: : If death occurred within	]
Forenames 24 hours after birth number of hours alive	
MARITAL STATUS OF DECEASED Single Civil Marriage Living as married Widowed	
PLACE OF BIRTH (Municipal district or country if abroad).  PLACE OF DEATH (City / Town / Village)	
PLACE OF BIRTH (Municipal district or country if abroad)	
PLACE OF DEATH (City / Town / Village)	
PLACE REGISTRATION OF DEATH	
	=
BiCULARS OF INFORMANT	
Initials and Surname	
Relationship to deceased Parent Spouse Child Other kin Other (specify)	
'ostal address	
Postal Code Dialling	F
Vas the next of kin of the deceased a Yes No Refuse to	
noker during the past tive years? answer lelephone No.	
Signature	4
	T .
itials and Surname	
signation No.   Place of burial / cremation.	
ite Signature	
1 CERTIFICATE BY ATTENDING MEDICAL PRACTITIONER / PROFESSIONAL NURSE  1 Signed, hereby certify that the deceased named in Section A, to the best	
ny "ledge and belief, died solely and exclusively due to NATURAL CAUSES.	-
he undersigned, arm not in the position to certify that the deceased died exclusively	H
to natural causes.	السا
Signed Signature SAMDC / SANC Reg. N	0
CERTIFICATE BY DISTRICT SURGEON / FORENSIC PATHOLOGIST  undersigned, hereby certify that a medicolegal post-mortem examination has been conducted on	
ody of the person whose particulars are given in Section A and that the body is no longer red for the purpose of the Inquest Act, 1959 (Act No. 58 of 1959) and that the cause of death is.	
ral (Couse of Death as indicated in Section G) Unnatural Under investigation	H
ts and Surname RBCMMRW71472 Postal Code O U/ ACCOUNT	7
Of CARALLESIA DISTRICTION OF THE PERIOD OF T	
nortem T	
nce	
PROFFICIAL USE ONLY Initials and Surpame or Registrar TOTOL Parties Disproved MP0508136	
and Burial Order issued Force No./	
Designation No.	
Persal No.	
me who strickes tobacco on most days  Government Princing Works 10: (012)	334-4500

# REPUBLIC OF SOUTH AFRICA DEPARTMENT OF HOME AFFAIRS

## NOTIFICATION / REGISTER OF DEATH / STILLBIRTH

in terms of the Births and Deaths Registration Act.	Space for Bur Code
1992 (Act No. 51 of 1992)	
• Must be completed in black ink (please tick / where applicable) SERIAL No. 1	
FILE NO. 2 SAFIZ DATE: 08 2012 A0 7501035	9999
A PARTICULARS OF DECEASED INDIVIDUAL / STILLBORN CHILD	Date of birth
Identity number Date of Double ON	188812
of deceased Sumame ADMS TAG	Age at fast burlhday
Marden Name	Sex MARE
(If female)	If death occurred within 24 hours after birth
Forenames - TPZPLE DAV (4D)	number of hours alive
MARITAL STATUS OF DECEASED Single Civil Marriage Living as married Widowed	
Religious Law Marriage Divorced Customary Marriage	Left thumb print of deceased
PLACE OF BIRTH (Municipal district or country if abroad)	ceas
PLACE OF DEATH (City / Town / Village), NO NOCCOT	. Jan 10
PLACE REGISTRATION OF DEATH	.  3
CITIZENSHIP OF DECEASED.	
B PARTICULARS OF INFORMANT	
Identity number	neine
Initials and Surname	ormo
Relationship to deceased Parent Spouse Child Other kin Other (specify)	Left thumb print of informan
Postal address	3-
	District Till
Was the next of kin of the deceased a Property Refuse to Refuse to	Dialling Code
was the next of kin of the deceased a smoker* during the past five years?  Yes No Refuse to answer	Telephone No
Date Signature	
C PARTICULARS OF FUNERAL UNDERTAKER	Office Stamp of Funeral Una
Initials and Surname	
Designation No. Place of burial / cremation	
Date Signature	
D.1 CERTIFICATE BY ATTENDING MEDICAL PRACTITIONER / PROFESSIONAL NURSE	Postal address
I, the undersigned, hereby certify that the deceased named in Section A, to the best of my knowledge and belief, died solely and exclusively due to NATURAL CAUSES,	
as specified in Section G.	
1, the undersigned, am not in the position to certify that the deceased died exclusively due to natural causes.	
Initials and Surname Postal Code	
Date Signed Signature	SAMDC / SANC I
D.2 CERTIFICATE BY DISTRICT SURGEON / FORENSIC PATHOLOGIST	Postal address
I, the undersigned, hereby certify that a medicolegal post-mortem examination has been conducted on the body of the person whose particulars are given in Section A and that the body is no longer	SKILLAGE IRI
required for the purpose of the Inquest Act, 1959 (Act No. 58 of 1959) and that the cause of death is	4
Natural (Cause of Death as addicated in Section G) Unnatural Under investigation OR 670R	18
Initials and Surname RELUMBATITHE Postal Code QO	Py pyana
Place of A & A & What Date Digital Collins	PUROS SAMDERS
Place of post-month GALAWAY Date DOTE OR	SAMDC Reg.
Place of post-months (ASAMM) Date DO12 OR	Mar metroes) Piel
Place of post-month (AAAAWW Date Date Date Signature Date Mortuary reference S74 12 Date signed 2 9 72 8 Signature Date Date Signature Date Date Date Signature Date Date Date Date Date Date Date Dat	- Plannanthai
Place of post-month (AAAAWA Date Date DO 2	MAN INFORMATION STATES
Place of post-month (2.41) Date Date Date Date Signature Date Date Date Signature Date Date Date Date Signature Date Date Date Date Date Date Date Dat	Med Interviens) Piet
Place of post-month (AAAAWA Date Date DO 2	Med Interviens) Piet

## NOTIFICATION / REGISTER OF DEATH / STILLBIRTH

83/BI - 1663 Page 2

## INFORMATION FOR MEDICAL AND HEALTH USE ONLY

(After comp	letion seal to ensure co	onfidentiality)		Space for Bar Code	
				space for par Char	
it be completed in black ink (please tick was refer to instructions  No. A STORY DATE:	A PARTIES AND A	RIAL No. 01035	000	??6	
EMOGRAPHIC DETAILS	0 - 0				200
Is and Surname of deceased ity number	SAPHENDO				
TE OF DEATH 1. Hospital: (Inpatient	ER / Outpatient	DOA ()	2. Nursing	Home 3. H	ome
4. Other (Specify) LITY NAME: It an institution, give street name and number	Honoretke	P	inden fredd o'r Chiffeyryryddia i'n nywyrygdida. Dywyryg a'ddiaentog fy frwyr oddol yr dl abor	999 <sup>4</sup> 992 ikanos <sup>*</sup> 61 - 144 <sup>4</sup> 449 bilaka 18 ika	
AL RESIDENTIAL ADDRESS OF DECEASED	(Where someone lived on most	days)			
t n, number					
e or Farm, etc.					
1/ City			+++++	+ + + + + + + + + + + + + + + + + + + +	++++
ince / Country	LAPE				
d Code					
sterial district					
is enumerator area					
EASED'S EDUCATION (Specify on	ly highest class completed	achieved)			
e Gr1 Gr2 Gr3 Gr4	Grá Grá G		Gr9 Gr10		niv CODE
		Form F	form Form 2 3 NTCI	Form   Form   Te 4	ech
AD OCCUPATION OF DEGEASED		TYPE OF BUSIN	ESS / INDUSTRY	e.g. Mining, Farming	elc.)
type of work done during most of working  AENGUAL NODUC	No N	Refer to instruction		Le	
a d a smoker five years ago? ( )	Yes	No Do:	not know	Not applicable (minor	П
	<u> </u>	10 De :	iot kitow	140s ablascapte (tunior	
IED: L CERTIFICATE OF CAUSE O  ART 1 Later the disease, injuries or complication such as cardiac or respiratory artest, shock	ns that caused the death. Do no		ying, be	Approximate interval etween onset and Death Days / Months / Years)	FOR OFFICE USE ONLY ICD-10
IMMEDIATE CAUSE (Final disease or condition resulting in death)	(a)				
Sequentially list conditions, if any,	(b)			TEAAND	
leading to immediate cause. Enter UNDERLYING CAUSE last	Due to (or a consequence of)				
(Disease or injury that initiated events resulting in death)	Due to (or a consequence of)		***************************************	rmeen vaalab hagen tiisk vii deen gibti va valjettiings lakude	
	(d)		Perbirage sent inches	Erreany mimidalnymy tibiban ny tuliaphanny.	
RT 2 Other significant conditions contributing not resulting in the underlying cause give	to death but in Part 1	1 about \$ 6 1 5 5 00 10 1 5	****************	Shipeppingss cardiningshi clayer (12) to cap 14	
female, was she pregnant 42 days prior to deat	h? ( ) Yes	No			
illborn, please write mass in grams					
vou consider the deceased to be: African	White Indian	Coloured	Other (Specify).	ergi.lmanperis dabimbe il	
hod of ascertainment of cause of death.					
atopsy 2. Opinion of atten	nding medical practitioner	2. Opinion	of attending medical	practitioner on duty	
4. Opinion of regis	stered professional nurse	5. Intervie	w of family member		



SOUTH AFRICAN POLICE SERVICE

DIDENTIFICATION OF BODY	_
Station/Government Mortuary 100 Carly CAS/CR/Serial North	5
in printing	
identity number an/a adult/minor -White/Black/Asian/Co	oloured
*male/temale residing at	*******
	*********
I identified the budy of a White/Black/Asien/Coloured male/female to medico legal assistant	*******
	28+ <b>4</b> 8 <b>4</b> 44++25
as being that of TEZUE DAVID SAMESON	
Particulars of deceased:	1
1. Identity number 2 Date of birth 1988 12	154
3. Residential address	T
4 Employed at CARGE MING	
5. Relationship to deponent 6. Marital status 57460C	
7. Name and address of *residence/employment of deceased's *husband/wife/father/mother/brother/sist	er/other
relative	
	1004 0100 00401
"The content of this declaration is true to the best of my knowledge and belief.	E A
I am aware that should it be submitted as evidence and I know that something appears therein which to be false or believe not to be true, I could be liable to prosecution."	RIKNOW
1. I know and understand the contents of this declaration.	
<ul> <li>1 have objection/no objection to taking the prescribed oath.</li> <li>13. I consider the prescribed oath to be binding/not binding on my conscience.</li> </ul>	
Signature/thumb print/mark	
	of this
'I certify that the deponent has acknowledged that he/she knows and understands the contents declaration which was sworn to/affirmed before me and that the deponent's signafure/thamb print/m	ark was
placed thereon in my presence, at 10000 for the place) on	(date)
a(time).	
o hel ste	
(Signature) Commissioner of Oaths	1等中自年等 <b>由</b> 集中的中心 1 年
Full first names and surname	
dusiness address (Street address of Police Station)	
knoken	*********
MANAGER	
Designation (rank)	
*Delate and Initial words not applicable	





te Printed: 2012/08/17 05:21:17 PM


## TEBA Limited


RSA Reg. No 1902/001680/06

Conditional Agreement of Service

Registration Date: 2012/06/08

SAPHENDU Employer: Sumame Other Names: **FEZILE DAVID** KAREE MINE 505 000229 Gender: MALE Site: Father's Name: BHITYILEYO SAPHENDU KAREE MINE 596 **NOLINDILE SAPHENDU** Mother's Name: Spouse's Name. Z3193517 Industry No: Chief / Headman: SOUTH AFRICA Country: MQANDULI District. Office: **MTHATHA** 3909 Language: **XHOSA** Religion: 2012 Serial Number: 1046 Year: Home Address: Z3193517 Company No: KWAYIMANI A/A Occupation: Passport No. ParsportExply living out / Mine Identity No: (Did not Pass ccommodation: Date of Bith: 1988/12/24 MARIKANA 0284 Marita Sjatus: SINGLE **NOLINDILE SAPHENDU Emergency Contact:** Dependents: NOLINDILE SAPHENDU Death Beneficiary: Education Std Attained: Beneficiary Relation: MOTHER RADENS OR N2 WITH CERTIFICATE Beneficiary Address: Qualification BET Numeracy Qualification 5080 Beneficiary Contact: **ABET Literacy Qualification** ious Agreemen : MTHATHA 3909 Serial Number: Year No. of Weeks st agreement: Agreement Period (Weeks): 52 525 Agreement Expiry Date: 2013/06/07 458 - EX LEAVE Experience: Date of last discharge: 2012/05/07 Last Employer: KAREE MINE 596 Industry Certificate No: 94991/10 Type of Employment: Underground Endorsements, Vaccinations etc. GEN NO.52367/11 Employee's Signature or Mark accept and agree that my medical exit certificate and radiological reports will be stained by TEBA Ltd and attached to my record of service that is need by TEBA Ltd its database. Furthermore, I authorise TEBA Ltd to disclose the contents thereof to ning industry officials for possible employment. **NOT AVAILABLE** e employment of the amployee is subject to the employee being declared fit by way an occupational medical examination, and the employee having a isfactory prior employment record. The employee further authorises and agrees t TEBA Limited may at any time verify his/her fingerprints and ID number with its n database and, that held by the Department of Home Affairs. ipturer: Alton Jozana





## DEPARTMENT OF HEALTH

FORENSIC PATHOLOGY SERVICE: GA-RANKUWA: POST-MORTEM NO: DR 5 74/12

AFFIDAVIT IN TERMS OF SEC	CTION 212(8) ACT 5	31 OF 1977 AS	AMENDED:
---------------------------	--------------------	---------------	----------

I. E Mighinfeld declare under oath:

I am a Forensic Officer in the Gauteng Department of Health, stationed at Forensic Pathology Service Ga-Rankuwa.

In the performance of the official duties in connection therewith and on  $\frac{26/2 - 58 - 22}{1}$ received the following exhibit (s): AIC

From BR FO MCGSKANE

00033

While the exhibit (s) was in my possession or control, it was kept in safe custody, seal kept intact and not interfered with.

On 2012 - 08 - 27 I handed the above exhibit (s) to the LAB officer REFI\_ PM\_ 3835/12\_

The ALC was sealed with the official seal no Ponk U71543

- I know and understand the contents of this declaration. 1.
- 2. I have no objection to taking the prescribed oath.

3 I consider the prescribed oath to be binding on my conscience.

Place: FPS Ga-Rankuwa

I certify that the deponent has acknowledged that he/she knows and understands the contents of this declaration which was sworn to before me and the deponents signature was placed thereon in my presence.

NAME

Date: 20,2/09/10 MM M2 M 2000 C.F.O

NAME: MALOY ZACHALID MOLOZU

**ADRESS** 

**RANK** 

: CHIEF FOREMSIC OFFICER



J. W.

## DEPARTMENT OF HEALTH

	FORENSIC FATROLOGY SERVICE: GA-RANKUWA: POST-MORTEM NO:
	AFFIDAVIT IN TERMS OF SECTION 212(8) ACT 51 OF 1977 AS AMENDED:
	I,declare under oath:- 000233
	I am a Forensic Officer in the Gauteng Department of Health, stationed at Forensic Pathology Service Ga-Rankuwa.
	In the performance of the official duties in connection therewith and on I received the following exhibit (s):
	From DR
	While the exhibit (s) was in my possession or control, it was kept in safe custody, seal kept intact and not interfered with.
	On I handed the above exhibit (s) to the officer
	REF!
	The was sealed with the official seal no
	<ol> <li>I know and understand the contents of this declaration.</li> <li>I have no objection to taking the prescribed oath.</li> <li>I consider the prescribed oath to be binding on my conscience.</li> </ol>
	Place: FPS Ga-Rankuwa
3	S-F.O.
	I certify that the deponent has acknowledged that he/she knows and understands the contents of this declaration which was sworn to before me and the deponents signature was placed thereon in my presence.
	Place: Ga-Rankuwa FPS Date: 2012/09/19 MM / 17 - 2070 C.F.O
	NAME: 17A7LO- ZACHARIA ADRESS: 6543 KGOTLENG STREET, GA-RANKUWA
	RANK : PHIEF FIREMSIL C'FILEY



The same of the same	_		
14	91		110
Dag	2	ac Ed dot	112
	COCIT IN	PATE OF A	

Version: Revision 02

X Grective 24 /2

Post Mortem Toxic	ology Referra	l Form (PL	EASE P	RINT	CLEAR	LYINE	NGLI	SH)	ſ	0021	13	
Complete in full an	d in duplicate	(or make	a copy).						U	00-	) 4	
Mortuary F	HUKENG		Priorit	y Stat	us:	Urgent		1	F	Routine		
DR, PM or WC	S74120	12						$\lambda$				
Case			If URG	ENT,	please			,				
number			provid	e reas	on							
SAPS												
station												
	2012/08	122										
Time of specimen	12100	,										
collection	1640							<del></del>				
Date of death ZO	12/08/	16										
Was the deceased			her dea	th?	Yes				No		7	
If YES, please indic		ving:										
Length of hospitaliza		<del></del>			,						,	
Were toxicological a		ned	Y	25		No		ر ا	/	Unsure		
on blood in hospital? If YES, please list re											<u> </u>	
ii TES, piease iist le	ວນແລ.											
Were any drugs adn	ninistered durir	ng admissio	on in Y	es		No			1	Unsure		
hospital?				-						0.10010		
if YES, please list dr	ugs.											
ŧ												
01/11-11/1		Т		-1	-7/-	l o	14.1			1-		1
Clinical History Circumstance of	Age Suicide	Llani	Race		1/3 1VA	Sex	Male		/	Fema	е	<u> </u>
death:	Suicide	Homi	ciue	10	IVA		UNK	nown		Other		
Please provide relev	ant facts in the	history										<u> </u>
		-	1/	41 12 1								
i	# 4	,W	VIC	T	M							
1	•											
[		<del></del>	<del></del>									
Delevent seet meet			46-1	alak (		I 4 2						
Relevant post mort on arm, where spec	em observati simens were s	ons by the sampled fr	om) etc	ogist ( )	e.g. tab	let piec	es in	stoma	ich, i	needle p	unct	ure marks
	-		1									
		1	1/7	1								
		4 45	10%	-								
		11	110-	C.E.					-			
		16/1										

## DEPARTMENT OF HEALTH

FORENSIC PATHOLOGY SERVICE: GA-RANKUWA: POST-MORTEM NO: ACE 74 1/2

AFFIDAVIT IN TERMS OF SECTION 212(8) ACT 51 OF 1977 AS AMENDED:

I, E. Manielettadeclare under oath:-	000235
I am a Forensic Officer in the Gauteng Department of Health, stationed a Service Ga-Rankuwa.	at Forensic Pathology
In the performance of the official duties in connection therewith and on received the following exhibit (s): TOXI COLOGY	012-03-21
From DR - MOSPILANTE	
While the exhibit (s) was in my possession or control, it was kept in safe on not interfered with.	custody, seal kept intact and
On 2012 - US- 27 I handed the above exhibit (s) to the	LAS_officer
REFITX2451/12 - TXZES4/12	*
The 70x was scaled with the official scal no 1x 032862	•
<ol> <li>I know and understand the contents of this declaration.</li> <li>I have no objection to taking the prescribed oath.</li> <li>I consider the prescribed oath to be binding on my conscience.</li> </ol>	
Place: FPS Ga-Rankuwa	S <b>F.O.</b>
I certify that the deponent has acknowledged that he/she knows and under declaration which was sworn to before me and the deponents signature was presence.	
Place: Ga-Rankuwa FPS Date: 2012/09/10   M) m2 mo Lo7: C.F.O	
NAME: MAPLO LACHARIA MARESS: 6543 KGOTLENG STREET, GA-RANKUWA	10 Lo 20
RANK : CHIEF FORENTIL OFFICE	R



## DEPARTMENT OF HEALTH

	FORENSIC PATHOLOGY SERVICE: GA-RANKUWA: POST-MORTEM NO:	<u>/</u>
	AFFIDAVIT IN TERMS OF SECTION 212(8) ACT 51 OF 1977 AS AMENDED:	
	I,declare under oath:-	
	I am a Forensic Officer in the Gauteng Department of Health, stationed at Forensic Pathology Service Ga-Rankuwa.	
e e	In the performance of the official duties in connection therewith and on \( \frac{2}{2} \) I received the following exhibit (s): \( \frac{2}{2} \) \( \frac{2}{2} \) From \( \text{DR} \)	
3	While the exhibit (s) was in my possession or control, it was kept in safe custody, seal kept intact as not interfered with.	nd
300	On I handed the above exhibit (s) to theofficer	
	REFIJEDES JUL - TOLOWIN	
	Thewas sealed with the official seal no  I know and understand the contents of this declaration.  I have no objection to taking the prescribed oath.  I consider the prescribed oath to be binding on my conscience.	
	Place: FPS Ga-Rankuwa	
7	S-F.O.	
	I certify that the deponent has acknowledged that he/she knows and understands the contents of this declaration which was sworn to before me and the deponents signature was placed thereon in my presence.	i
	Place: Ga-Rankuwa FPS Date: 2012/09/19 Atl) m2 mo L073 C.F.O	
	NAME: 17 A) LO 2 A-CHARIE 17 LO 20 ADRESS: 6543 KGOTLENG STREET, GA-RANKUWA	
	RANK : CHIEF FORENSIL CFFILER	





## South African Pole a Sarvice

POLISIERAPPORT WAT LYK NA LYKH	UIS VERGESEL
POLICE REPORT ACCOMPANYING BOD	Y TO MORTUARY

		SAFD 13 SAPS 11			Lyk Nr Badv II	HES.	74/12
an left of an interference	van sety onte di dunck moduce	profit				10)- 246	11°
umber, rang en nau umber, rank and nar	m van lid wat lyk or ne of nicmber recei	ntvarig iving body .			# ## <b>#</b>	-14 1114 1-184(***	10000 000
THE THERE IS NOT THE TOTAL OF THE	erre i a y a un a rei a de la competito de la		a min' iyo qoy qobuyadho sitra-min'nin fir		FITTERS - I I I ANTES		
ਰੋਹ । nam en adres ਆ ll Burtieb and addees	an oor dane godderamed	······································	144-4	200	Miles of the second	- 4401	n 74 m - 1444
\$1800 • **********************************	or the terminal error	Mork	toep ralike	blok met	X/Mark app	olic, bla aqu	are with
fir:		Wil White	Silver	Brown	Asiur Asian	Mantik Male	Vioutik Female
		L	1				
lews bekend as (vo	lle numi)						
lews bekend as (vo nown as (full name)	illo nmr)		eran sant types	#3 <b>44-</b> \$ <b>74</b> k-12744-**.	er et een toore discenties à	22 41- 22-4 22-49-	+ () ** PAZALA ()
lews biskend as (vo novin as (full name) uderdom go	Huwelikstatus			t nebore			
nown as (full namnu) uderdom	Huwelikstatus					22 \$14 20 \$ 20 \$ 20 \$ \$ \$ \$ \$ \$ \$ \$ \$ \$ \$ \$ \$	
uderdom gc	Huwelikstatus Mantial etatus		Laric	boir			
uderdom gc	Huwelikstatus		Laric	boir		DEATH	
BESO	Hirwelikstatus Mantial reatus	AN STERF	GEVAL / I	PARTICE	JLARS OF	- egg history	0
BESO Church of typy van de deal	Hirwelikstatus Mantial etatus  INDERHEDE VA	AN STERF	GEVAL / I	PARTICE		- egg history	P
BESO	Hirwelikstatus Mantial etatus  INDERHEDE VA	AN STERF	GEVAL / I	PARTICE	JLARS OF	- egg history	P
BESO Church of typy van de deal	Hirwelikstatus Mantial etatus  INDERHEDE VA	AN STERF	GEVAL / I	PARTICI PARTICI PARTICI	JLARS OF	2100	hutacy: r
BESO  Church in tyd van de deal  Int. toepastike blod  Motorboteing Motorboteing	Howelikstatus Mantial status  NOTERHEDE VA	AN STERFO	GEVAL / If lek vau doc Placy of de vith X	PARTICI ad Line and L	JLARS OF	LICE Moint	hutocy: r
BESO  Church in tyd van de deal  Int. toepastike block  Motorboteing M	Howelikstatus Mantial relatus  NODERHEDE VA  NODERHEDE VA	AN STERFO	GEVAL / If lek var doc Placy of del vith X  Vuelque fice ste	PARTICI  PARTICI  Ind  Inger  Ind  Inger  Ind  Ind  Ind  Ind  Ind  Ind  Ind  In	JUARS OF	Modern Modern	huthryer Lychid





Forensic Pathology Service: GA-RANKUWA: POST-MORTEM NO: DR PHOKENG 574/12

AFFIDAVIT IN TERMS OF SECTION 212(8) ACT 51 OF 1977 AS AMENDED:

I, MATLOU ZACHARIA MOLOTO declare under oath:-

I am a <u>Chief Forensic Officer</u> in the Gauteng Department of Health, stationed at Forensic Pathology Service GA-RANKUWA.

## One DNA swab specimen(s)

While the specimen(s) was in my possession or control, it was kept in safe custody, seal kept intact and not interfered with.

On 20 139 130

I handed the above specimen(s) to the investigating officer

No POLICESTO Rank Florest Service Name France Metring

SIGNATURE OF I/O

The Dna was scaled with the official seal no (PA 5000486915)

- I. I know and understand the contents of this declaration.
- 2. I have no objection to taking the prescribed oath.
- 3. I consider the prescribed oath to be binding on my conscience.

Place: FPS Ga-Rankuwa

(M) 1000 200

Signature of Chief Forensic Officer

I certify that the deponent has acknowledged that he/she knows and understands the contents of this declaration which was sworn to before me and the deponents signature was placed thereon in my presence.

-----

(Signature

NAME

LUCAS MENZELWA MAHLANGU

ADRESS

6543 KGOTLENG STREET, GARANKUWA

RANK

ASSISTANT DIRECTOR



# MEDICO-LEGAL LABORATORY : PRETORIA

DR 0574 12

## AFFIDAVIT IN TERMS OF SECTION 212(4) ACT 51 OF 1977.

I, RYAN BLUMENTHAL [Qualifications: MBChB DipForMed(SA) MMed(MedForens)(Pret) FCForPath(SA)], attached to the Section: Forensic Pathology Services (Pretoria), Private Bag X323, ARCADIA, 0007, declare under oath as follows:
I am in the employ of the Gauteng Provincial Government as a forensic pathologist (specialist medical practitioner) in Pretoria.
on 32/8/2012 the body of an adult black make
was presented to me. The body was marked with an identification tag bearing the number :
DR 0574 12 The body was identified as that of
Fezile David Saphendu
according to SAPS 377 On Rale 2012   performed
v ·
an autopsy on said body and noted my findings on the attached form (GW 7/15), which facts I ascertained through an examination which required skill in biology, anatomy and pathology.
The content of this affidavit to the best of my knowledge and belief is true and correct. I am aware that if this affidavit should be presented as evidence and contains something that I know to be false, or that I believe is untrue, I may be prosecuted.
I am fully cognisant with the contents of this affidavit. I have no objection to taking the prescribed oath. I consider the prescribed oath as binding on my conscience.  Jr. Hvan Blumentha
GOWER FIELD NAME OF THE TOTAL O
DATE: 2012 -08- 2 9  NAME: DR R BLUMENTHAL OFFICIAL TITLE: SENIOR SPECIALIST
I certify that the deponent acknowledged that he is fully cognisant with this affidavit and he knows and understands the contents of this affidavit, signed and sworn before me at Pretoria on the undermentioned date.
DATE:
PRETORIA COMMISSIONER OF OATHS
FULL NAMES AND SURNAME!
TITLE / RANK:PERSAL NUMBER:

ADDRESS: PRETORIA MEDICO-LEGAL LABORATORY 10 Dr Savage Road, RIVIERA, 0084, Pretoria



GAUTE: G PO

A586

## REPUBLIC OF SOUTH AFRICA GAUTENG DEPARTMENT OF HEALTH

## REPORT ON A MEDICO LEGAL POST MORTEM EXAMINATION

Death Register No. 0575/2012

000040

To the magistrate of: RUSTENBURG

- I, RYAN BLUMENTHAL do hereby certify:
- (i) that at THE MEDICO-LEGAL LABORATORY GARANKUWA (MLL), on the 22<sup>nd</sup> day of August 2012 commencing at 11h00am I examined the body of an adult black male; and
- (ii) that this body was identified to me -
  - (a) by TP Sekhuta of the MLL, Garankuwa, as being that of DR0575/2012; and
  - (b) by SAPS 377 on 20/08/2012 as being that of MPHUMZENI NGXANDE whose reputed/estimated age was 38 years, and
- (iii) that death took place as informed on 16/08/2012 (the probable time of death was not determined due to refrigeration).
- (iv) that the chief post mortem findings made by me on this body were the following: An adult black male with a penetrating gunshot wound through the chest. The gunshot entrance wound was located below the left nipple and a projectile was located lodged subcutaneously below the right nipple. The gunshot wound path travelled from left-to-right at a horizontal angle of trajectory through-and-through the bony sternal plate. High-velocity gunshot wound injury to the anterior aspect of the heart resulted in death. A perforating gunshot wound through-and-through the left thigh was also present.
- (v) that, as a result of my observations a schedule of which follows, I concluded that the cause of death was the following:

**GUNSHOT CHEST** 

Dated at PRETORIA this ....

..... day of

... 201

Signature

Qualifications: Designation MBChB(Pret) MMed(MedForens)(Pret) DipForMed(SA) FC For Path(SA)

SENIOR SPECIALIST / FORENSIC PATHOLOGIST

FORENSIC PATHOLOGY SERVICE: PRETORIA

OFFICIAL POSTAL ADDRESS: PRIVATE BAG X323, ARCADIA 0007 Tel: (012) 323 5298

re/ms



B

Death Register No. DR0575/2012

## SCHEDULE OF OBSERVATIONS:

GENERAL: An adult black male.

000141

1. Height:

1,56m.

Mass: Physique:

67,0kg. Muscular

Nutrition:

Good.

## 2. Special identifying features:

- · The decedent has short shaven scalp hair.
- · A circumferential beard and moustache are present.
- A 4,0cm x 2,0cm oval-shaped scar overlies the anterior aspect of the left thigh.
- · No further special identifying features can be identified.

## 3. Secondary post-mortem changes:

- The body is in the advanced stages of autolysis and secondary flaccidity is present.
- 4. External appearance of body and condition of limbs:

(Please see attached Annexure A):

## 4.1 General:

- · External examination shows an adult black male.
- At the outset of the examination the decedent was covered with small flecks of grass and sand.

## 4.2 Clothing:

- Black sneakers with black laces.
- · Grey socks.
- Blue jeans (UTWO).
- A black-and-grey long-sleeve pullover top ('8').
- · A single black plastic bracelet surrounds the right wrist.
- · Two black plastic bracelets surround the left wrist.

## 4.3 Gunshot entrance wound A:

- · This wound is located overlying the left pectoral region.
- The central aspect of this wound is located 8,0cm lateral-and-to-the-left of the anterior midline.
- The central aspect of this wound is located 17,0cm below the left clavicle.
- The central aspect of this wound is located 2.0cm inferior-and-medial from the left nipple.
- Examination shows a 1,0cm x 0,7cm punched-out wound defect.
- A directional collar of abrasion is present which points from left-to-right.
- Examination of the surrounding skin and outer clothing layer shows no powder burns, stippling or tattooing.
- This wound penetrates the fifth rib space on the anterior aspect of the left side of the sternum.
- Features are in keeping with that of a gunshot entrance wound to the region.

Page 2 of 6





000242

## 4.4 Projectile:

- An area measuring 18,0cm x 12,0cm of subcutaneous contusion overlies the right lateral aspect of the thorax.
- Whole body x-rays show a 'lead storm' lying subcutaneously on the right lateral aspect
  of the thorax. The largest fragment of lead is located below the right nipple region
  which has been handed in as ballistic evidence (seal number FSB-1050954).
- This projectile penetrates the fifth rib space on the anterolateral aspect of the right side of the sternum.
- Features are in keeping with that of a (subcutaneous) shattered high-velocity projectile.

## 4.5 Through-and-through gunshot wound B:

- This wound is located on the lateral aspect of the left thigh.
- A perforating gunshot wound is located on the lateral aspect of the left thigh which travels from inferior-to-superior, from front-to-back and from right-to-left. The gunshot entrance wound and gunshot exit wound was spaced 8,0cm apart. No vital structures are injured in the course of this gunshot wound path. The gunshot entrance wound measures 1,0cm in diameter and the gunshot exit wound measures 2,0cm x 1,5cm in size.
- Examination of the surrounding skin and outer clothing layer shows no powder burns, stippling or tattooing.
- Features are in keeping with that of a high-velocity perforating gunshot wound through and-through the left thigh.

## 4.6 Other findings:

- A 2,0cm x 1,0cm fresh laceration overlies the lateral aspect of the left eyebrow.
- A 1,0cm in diameter fresh abrasion overlies the left zygomatic region of the face.
- Multiple, fresh, traditional-healer marks are present overlying the jugular notch, both pectoral regions, both lower costal regions, both anterior superior iliac spine regions, both hip regions, both thigh regions, both elbow regions and both wrist regions.

## **HEAD AND NECK**

## 5. Scalp and skull:

- · Reflection of the scalp shows no abnormalities.
- Examination of the skull shows no fractures.

## 6. Intracranial contents:

The brain is autolytic.

Brain mass: 1600g.

## 7. Orbital, nasal and aural cavities:

Not visualized.


## 8. Mouth, tongue and pharynx:

No abnormalities can be detected.

## 9. Neck structures:

No abnormalities can be detected.

Page 3 of 6





CHEST

000243

## 10. Thoracic cage and diaphragm:

- The gunshot entrance wound penetrates the fifth intercostal space on the anterolateral aspect of the left side of the thorax. The gunshot wound path travels from left-to-right at a horizontal angel of trajectory through-and-through the bony sternal plate creating a large gaping bony wound defect which measures 15 0cm x 4.0cm in size. The gunshot wound path exits on the fifth intercostal space on the anterolateral aspect of the right side of the bony thorax. Features are in keeping with that of a horizontally-orientated, left-to-right high-velocity gunshot wound through-and-through the anterior aspect of the sternum.
- The right thoracic cage contains 900,0ml of blood and the left thoracic cage contains 600,0ml of blood.
- The diaphragm is normal.

## 11. Mediastinum and oesophagus:

· No abnormalities can be detected.

## 12. Trachea and bronchi:

· No abnormalities can be detected.

## 13. Pleurae and lungs:

· Both lungs show signs of collapse atelectasis.

Lung mass: L: 400g R: 400g

## 14. Heart and pericardium:

- High-velocity gunshot wound injury to the anterior aspect of the heart is present. A
  large gaping lacerated wound defect is located on the anterior aspect of the right
  ventricle of the heart which measures 9,0cm x 6,0cm in size.
- A subtle subendocardial haemorrhage can be identified at the left ventricular outflow tract of the heart although autolysis complicates interpretation.

Heart mass: 350g.

## 15. Large blood vessels:

 Post-mortem haemolysis of red blood cells has stained the intima of the large arteries red.

## **ABDOMEN**

. 3

## 16. Peritoneal cavity:

· No abnormalities can be detected.

## 17. Stomach and contents:

- · The stomach contains approximately 40,0ml of grey fluid.
- The gastric mucosa is autolytic.

## 18. Intestines and mesentery:

· Autolytic.

Page 4 of 6





000244

19. Liver, gall-bladder and biliary passages:

· The liver is autolytic.

Liver mass: 1100g.

20. Pancreas:

Autolytic.

Pancreatic mass: 70g

21. Spleen:

· The spleen is autolytic.

Spleen mass: 80g.

22. Adrenals:

• Autolytic.

23. Kidneys and ureters:

Both kidneys are autolytic.

Kidney mass: L: 100g R: 100g.

24. Urinary bladder and urethra:

· The bladder is empty.

• The bladder mucosa is autolytic.

25. Pelvic walls:

· No abnormalities can be detected.

26. Genital organs:

· The penis appears uncircumcised.

No abnormalities can be detected.

## SPINE

27. Spinal column:

• No abnormalities can be detected.

28. Spinal cord:

Not visualized.

Page 5 of 6





Death Register No. DR0575/2011

## SPECIMENS RETAINED:

000245

NATURE OF SPECIMENS	NATURE OF INVESTI- GATION REQUIRED	DISPOSAL OF SPECIMENS
Blood - brachial vessels.	Ethanol.	Handed to Z Moloto for sealing with seal no. PMK047193/4
Stomach, bile and liver.	Toxicology.	Given to Z Moloto for sealing with seal no. TX032319
Buccal swab	DNA examination.	Given to Z Moloto for sealing with seal no. PA5000486906.
Projectile fragment.	Ballistic evidence.	Given to Z Moloto for sealing with seal no. FSB-1050954.
Cardiothoracic organs.	Occupational Diseases in Mines and Works Act (Act 78 of 1973).	National Institute for Occupational Health.

## ADDITIONAL OBSERVATIONS:

- DHA -1663 A07501086.
- Please see attached Annexure A.
- Whole body x-rays were performed.
- Lt-Col André Botha (Bailistics Service number: 04301722), HP Kruger (Forensics Silverton – Service number 04257758) and Const IJ Sekete (LCRC Brits – Service number: 7184886) attended the post mortem examination and took the necessary photographs.

HISTOLOGICAL REPORT: None.

Page 6 of 6





Full body, male, anterior and posterior vietra (ventral and dorsal) 000246 AMMEXULE A Autopey Ho. DR 575/2012 Aco Osts 201/2/22 LAURADION (2.0x1.0) ABRUSON (LOVI,D) Fresh traditional HEAVER MORNING Praising lisxial ıdí المردمة الم Gun! 16) Friend MOHAND COD SOOM LEDH LE אירוו או מיו ולייו ולדאומף משתל 1//1 452.00 Work hada Mala Marieri 1111 רצו- ואטוייוכאי Comits Fall are moving TOWNSON 101 " (640 11 JAA) MANDEY 3- 178 14. 141 A DA FORM Dr. Ryan Blumenthal MBChBiPieli MMed (Med Foxensis Frei FC For Pathickal Dip For Med (SA) MP0508136



